

As recommended by gov.uk

Home Learning Pack Year 2

Week 1 20/04/2020







Take a picture while you work through this booklet and tweet us @ClassroomSecLtd using the hashtags #CSKids and #HomeLearningHero to be in with a chance of winning a month's subscription to classroomsecrets.co.uk.

Add and Subtract 1s


1. Tina, Billy, Dave and Wendy are collecting stickers. Use the clues and digit cards below to work out how many each person could have.



The difference between Tina and Wendy is 6.

Dave has one more than Wendy.

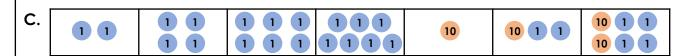
Billy has one more and one more again than Dave.





Count in 2s, 5s and 10s

A. B.



35

30

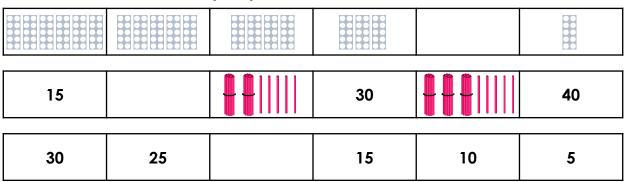
25

20

2. Which number will fit in every sequence?

45

40



A. 20

50

B. 35

C. 10

3. Jed is thinking of a sequence.



I start at 6 and end at 22. All of my numbers are even.

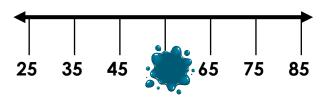
What is his sequence counting in?

10 More and 10 Less

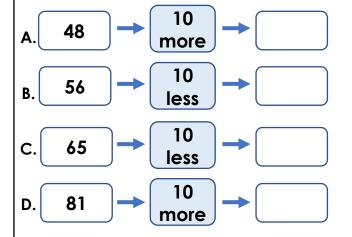
1. What is 10 less than the number below?



2. What is the missing number?



3. Find the missing numbers.



4. What numbers are missing from the number grid?

33	34	35	36	37
43	44	45		47
53	54	55		57
63	64	65		67

5. Is Solomon correct? Explain your answer.



My model tower is 52cm tall. If I make it 10cm taller, it will be 63cm tall.

Solomon

10

6. Jacob has created a sequence of numbers.

Is he correct? Explain your answer.

52	32	22	12
10 1	10 1	10 1	10 1
10 1	10 1	10 1	1
10	10		
10			

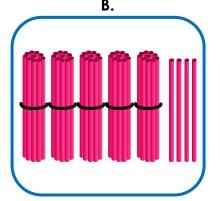
7. Each child has chosen a number. Write each child's number in the table below.

Kerry	My number is 10 more than 76.	
Tom	My number is 10 less than 22.	
Alice	My number is 10 more than 57.	
12	86 21	67

Tens and Ones

1. Choose the representations that show 64.

A.



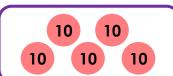
6 tens and 4 ones

2. Match the pairs together to make 63.

Α



В.

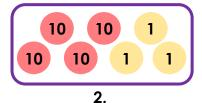


C.

2 tens

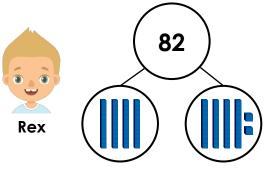
13 ones

1.

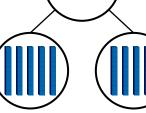


10 1 1 10 10 1 3.

3. Rex and Selina are making the number 82 using a part-whole model.



(82





Seling

Who is correct? Explain your answer.

Recognising 'because' and 'that'

1. True or false? The sentences below have all been joined together correctly.

A. My teacher was unhappy because I was swinging on my red chair.

B. I soon realised because there was nobody in the old house so I went home.

C. My kind dad turned the landing light off that I had fallen asleep.

D. Sarah was angry that grey clouds had covered the dark sky.

2. Create three full sentences that make sense. All parts must be used once.

A. Ice cream hurts his front teeth

that

it is cold.

B. I do not like eating spicy food

because

her singing exam is over.

C. Thelma is happy now

because

it makes my eyes sting.

3. Elliot has written the sentence below.

My dad felt hot that he was wearing two, thick jumpers.



Has Elliot used the conjunction correctly? Explain how you know.

Using 'because', 'that', 'when' and 'if'

1. Circle the sentences that have used conjunctions correctly.		
A. Sana came home from school early because she felt unwell.		
B. I always get a headache when I watch too much television.		
C. Rosie felt very angry if she forgot her passport this morning.		
2. Complete the sentences using a conjunction from the word bank below. The conjunctions can be used more than once.		
A. Damon enjoyed playing with his sister she let him win.		
B. Can I play outside with my friends I eat all my food?		
C. Ella slept with her teddy it was a present from her mum.		
because when if that		
3. Rebecca and Marcel are creating sentences using the conjunction below.		
My dance coach didn't know that I was allergic to oranges. That I ate all the oranges at snack time that I like them. Marcel		
Whose sentence is correct? Explain why.		
Which conjunction could be used to correct the other sentence.		

<u>Using Adjectives in Sentences</u>

1. Rearrange the words below to make a complete sentence.	5. Add an adjective to each noun in the sentence below to make it more
shop the lady the	interesting.
went old to busy	The bird flew away from the cat.
2. Circle the adjectives that are most appropriate to complete the sentence.	
The man cut his finger on	
the knife.	
dark open sharp clumsy	6. Write a sentence using two of the adjectives from the list below.
Gank open onarp oromo,	slimy angry
3. Underline the adjectives that have	
been used correctly in the sentence below.	fast bumpy
The hungry crocodile snapped at	
the small fish.	
	7. True or false? The adjectives used in the sentence below are appropriate.
4. Circle an adjective in the list below	The tired horse galloped around the
that has a different meaning to the underlined adjective in the sentence.	big field.
The <u>fast</u> hare hopped across the	
muddy field.	
speedy rapid quick slow	

Using Commands

Put an 'X' on the commands that are polite requests.	5. Rewrite the command below so that it uses an exclamation mark.
Be quiet!	
Walk quietly to your classroom please.	Please get down before you hurt yourself.
Stand still!	
Please pick up all the rubbish.	
2. Circle the words you could use to start a command.	6. Write three commands using the
fetch under mix	following verb and punctuate correctly.
leicii biidei liiix	Push
from fold kind	
3. Write the word in the sentence below that will complete the command.	В
Lean Stand Crawl	С
up straight and tall like a soldier.	7. Josie thinks she has written a polite request. Is she correct? Convince me.
4. Rewrite the sentence adding the correct punctuation to the command.	
Miss Taylor shouted,	Get out of the
Don't run	way!